# **GeoHelix®–S** Active GPS Antenna Product Specification



#### **Product Description**

Built on patented PowerHelix® filtering antenna technology, the GeoHelix-S surface-mount high-gain GPS antenna is the smallest active quadrifilar helix antenna available, providing high performance in difficult GPS applications. The GeoHelix-S integrates a high-performance, high-gain, low-noise amplifier with Sarantel's GeoHelix antenna for receivers requiring an active input. The GeoHelix-S antenna is ideal in applications where:

- the device is handheld, body-worn, or otherwise surrounded by high-dielectric materials that would de-tune conventional antennas;
- the antenna is tightly integrated with other antennas, e.g., Bluetooth®/GPS receivers or GPS/GSM mobile phones;
- there are tight constraints on the size of the device or the amount of space allocated to ground planes;
- the GPS receiver requires 20dB or more of input pre-amplification;
- the orientation of the device is random; or
- the antenna will be embedded in the device.


The GeoHelix-S antenna is balanced, which isolates it from the device and enables the antenna to reject common mode noise resident on the device ground plane. The construction and materials of the antenna constrain its near-field to a very small volume, therefore materials near the antenna have negligible de-tuning effects and the antenna maintains its pattern and efficiency in the presence of dielectric loading. As a dielectrically -loaded antenna with a high-performance SAW filter, the GeoHelix-S antenna effectively attenuates signals from common GSM and ISM frequencies by as much as 55dB, minimizing the need for additional filtering.

The GeoHelix-S antenna may be deployed in an external, "stub-style" configuration, but it is also a simple antenna to embed due to its isolation properties. The antenna is deployed with either a black radome or an ABS plastic sleeve, depending on customer device configuration.

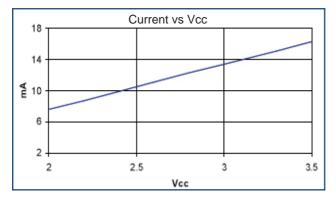
#### **Specifications**

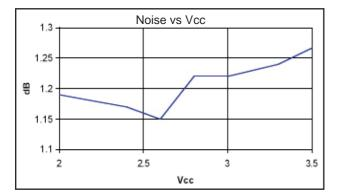
	Minimum	Typical	Maximum	Unit
Part Number	1010021 with cap 1010043 with sleeve			Each
Туре	Quadrifilar Helix			
Frequency	1573.42	1575.42	1577.42	MHz
Polarization	Right-hand circular polarized			
Voltage	2	3.3	3.5	V
Current		15	17	mA
Gain	+22	+24		dBic
Beamwidth		>120		Degrees
Bandwidth (3dB)		20		MHz
Axial Ratio		<2.0		@Zenith
VSWR		<2.0:1	2.3:1	
Impedance		50		
Noise Figure		1.2	1.3	dB
Input 3rd Order Intercept Point		0		dBm
Operating Temperature	-40	+20	+85	°C
Element Dimensions	10 (diameter) x 17 (length)			mm
Overall Dimensions (w/radome)	13 (dia) x 15 (width) x 49 (length)			mm
Weight (excl radome or sleeve)	10			grams
Mounting	SMT			

Sarantel UK info@sarantel.com www.sarantel.com Sarantel Asia/Pacific info-asia@sarantel.com Specifications subject to change Sarantel USA info-usa@sarantel.com v2 Iss 09-06 © Sarantel Ltd. 2005

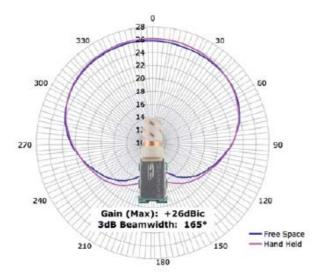


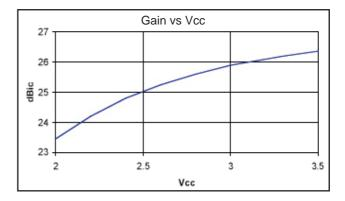
#### Low Nose Amplifier Characteristics





## Radiation Pattern (dBic)





Radome for External Application

The GeoHelix-S high-gain, low-noise amplifier, optimized for 3Vdc, provides greater than 24dB peak gain with less than 1.25dB insertion loss at a current draw of less than 14mA.

This antenna is ideal for receivers with an input gain spec of 20 to  $30 \mbox{dB}$ 

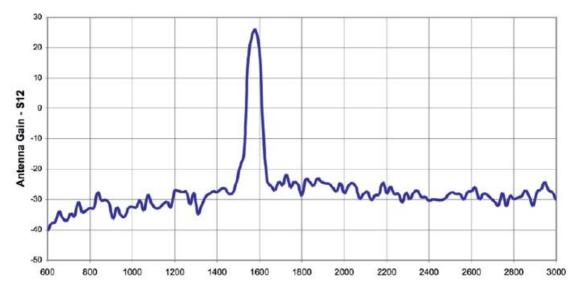
The strength of the PowerHelix antenna technology is its immunity to de-tuning in the presence of dielectric loading, like human tissues. The GeoHelix-S antenna retains efficiency and polarization near the human body. Conventional antennas lose 5-10dB of gain in similar circumstances.

Though it will not electrically couple with a ground plane, the GeoHelix-S antenna can be expected to increase efficiency by up to 100% when mounted over a ground plane due to near-field signal reflections. Configuration and orientation of the ground plane with respect to the antenna will vary results, but efficiency will not decrease.

GeoHelix S Product Specification V2 Iss 09-06 Sarantel Propriety Information




#### **Filtering Response**



Frequency (MHz)		S <sub>12</sub> (dB)	
860	GSM 900	-30	
970		-35	
1575.42	GPS (L1)	+25	
1700	GSM 1800	-25	
1800		-28	
1900		-24	
2450	Bluetooth/Wifi	-30	

#### **Embedding information**

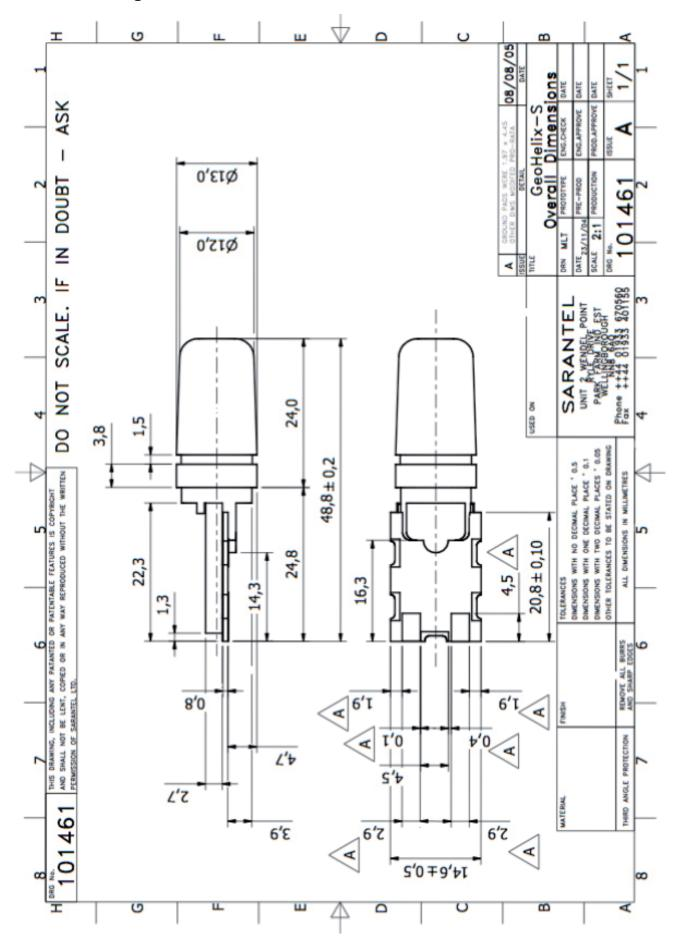




GeoHelix antennas may be mounted externally or embedded within a device. External applications will give the antenna the greatest field of view, however embedded applications can be designed with minimal impact on antenna performance. When mounting externally, the groove in the radome should be used as a mechanical support. When mounting internally, the ABS sleeve must be used to ensure on-frequency performance. For further information on embedding the GeoHelix antenna, see the embedding guideline documents.



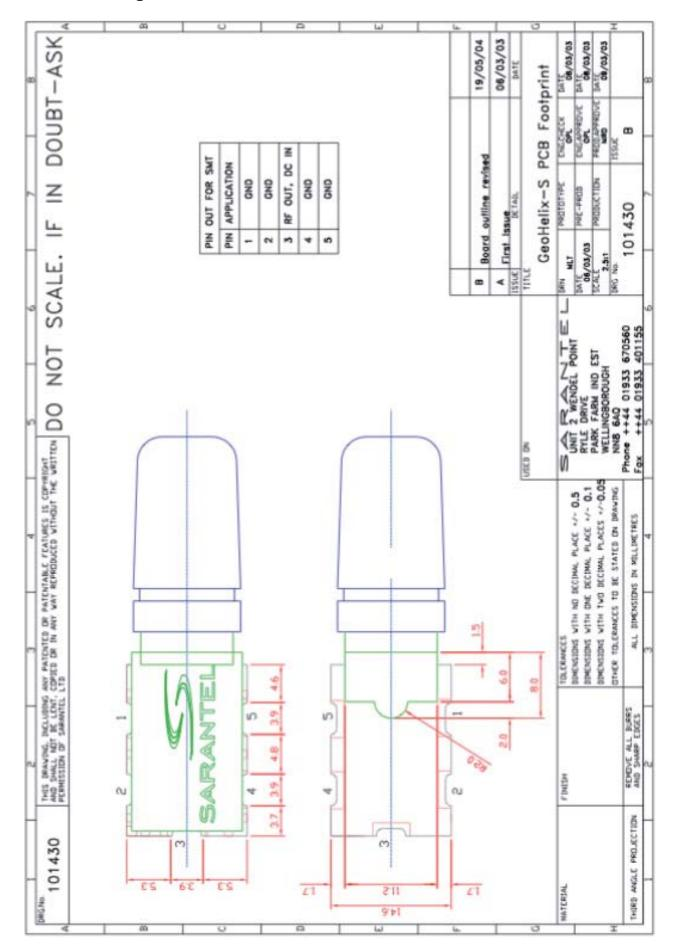
**Mechanical Drawings - Overall Dimensions** 



GeoHelix S Product Specification V2 Iss 09-06 Sarantel Propriety Information



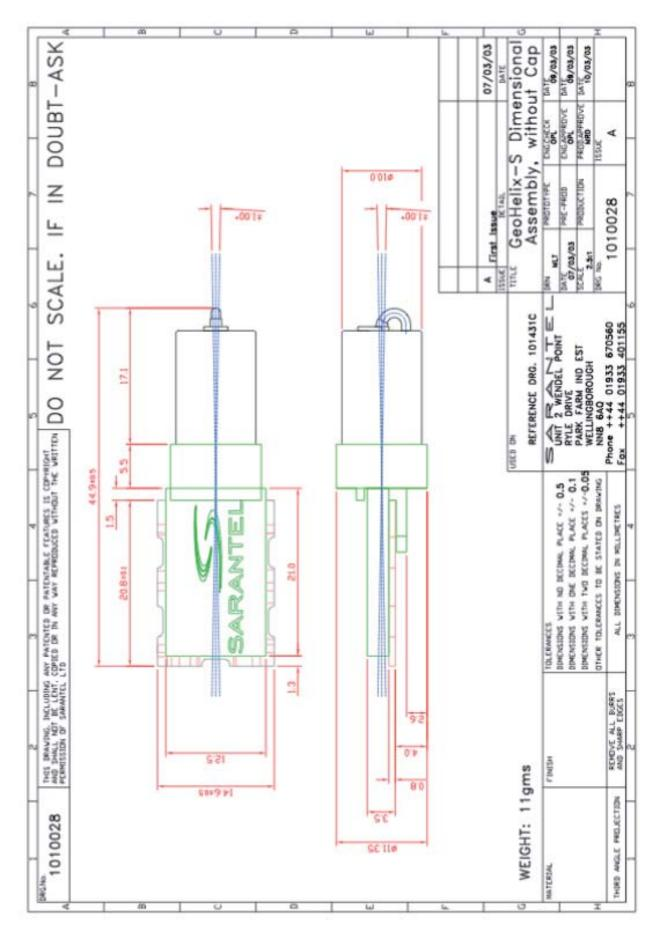
4



GeoHelix S Product Specification V2 Iss 07-06 Sarantel Propriety Information

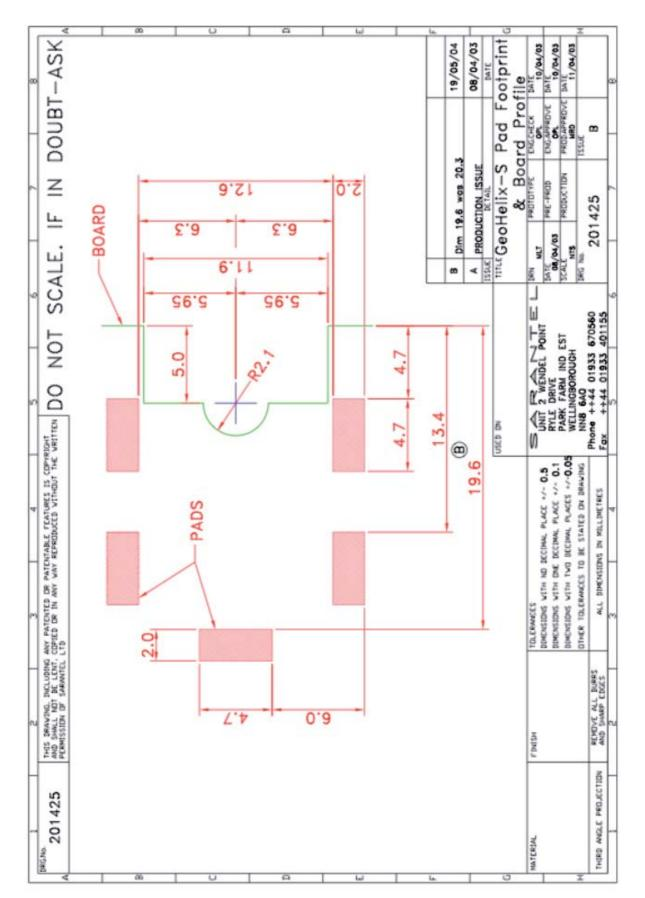



## **Mechanical Drawings - No Radome**





GeoHelix S Product Specification V2 Iss 09-06 Sarantel Propriety Information









SARANTEL LTD Unit 2, Wendel Point Ryle Drive, Park Farm South Wellingborough, NN8 6BA England Tel: +44 1933 670560 Fax: +44 1933 401155 Email: enquiry@sarantel.com Web: www.sarantel.com

## **RoHS/Lead-Free Compliance**

Dear Sir / Madam:

This letter is intended to answer questions from our customers, partners and suppliers regarding the compliance of Sarantel Ltd products with the following EU directives:

- 2006/96: Waste Electrical and Electronic Equipment (WEEE)
- 2000/53: End of Life Vehicle (ELV)
- 2002/95: Restriction of the Use of Certain Hazardous Substances in Electrical and Electronic Equipment (RoHS); (effective 1<sup>st</sup> July 2006)

The directives aim is to avoid or limit the use of hazardous materials such as lead, mercury, cadmium and hexavalent chromium, as well as brominated substances - PBDE (polybrominated diphenyl ethers) and PBB (polybrominated biphenyls).

Sarantel has shipped compliant product since 1<sup>st</sup> January 2006 and incorporated the requirements of 2002/95 into the product/technology development roadmaps. We are committed to the supply of lead-free/RoHS compliant devices in current and future product introductions.

Please contact your local sales representative should further information be required.

David Wither Chief Executive Officer (CEO)

Andrew Christie VP of Engineering

as

Bill Taylor Chief Operating Officer (COO)

lan Gerry Director of Quality

Registered Office as above address.

6th June 2006



#### **About Sarantel**

Sarantel designs and manufactures dielectrically loaded antennas based on patented PowerHelix® filtering antenna technology. Sarantel's antennas are ideal for applications in which the radio device is small, handheld, or body-worn, or in devices with multiple transceivers and high levels of common mode noise. Sarantel antennas can be mounted externally or easily embedded within a device.

Sarantel antennas are protected by US patents 5854608, 5181297, 6424316, 5859621, 6369776; UK Patents 2297638, 2326532, 2326533, 2310543; and other granted or pending international patents.

GeoHelix®, PowerHelix®, and the Sarantel logo are registered trademarks of Sarantel Ltd.

#### **Contact Sarantel**

Sarantel Ltd. (HQ) Unit 2, Wendel Point Ryle Drive, Park Farm South Wellingborough, NN8 6BA United Kingdom Ph: +44 1933 670560 Fax: +44 1933 401155 Email: info@sarantel.com Web: www.sarantel.com

Sarantel Asia/Pacific Singapore Ph: +65 6820 8849 Fax: +65 6820 8890 Email: info-asia@sarantel.com

Sarantel USA Dallas, TX Ph: +1 214 705 7316 Fax: +1 214 975 1237 Email: info-usa@sarantel.com

Global Distributors & Representatives www.sarantel.com/wheretobuy

#### **Application Support**

Sarantel are committed to our customers' success, and so offer a variety of support options for customers designing RF products.

Check the Sarantel web site at sarantel.com/technology for the latest production specifications, technical notes, and application guides for solutions to the most common antenna integration issues.

Contact our applications support group by email at info@ sarantel.com, info-asia@sarantel.com, or info-usa@ sarantel.com for detailed product specifications, including mechanical drawings, surface mount pad layout, embedding recommendations, and other application questions not answered in the technical literature.

For further support options, please contact your local sales representative at www.sarantel.com/wheretobuy.



